Assessment of the Feasibility of Using Filter Made of Rice Straw for Treating Aquaculture Effluents in Egypt

Ashraf Ghanem, Mohammed Haggag*

Department of Irrigation and Hydraulics, Faculty of Engineering, Cairo University, Giza, Egypt

Abstract Aquaculture production in Egypt is practiced exclusively on polluted drainage water. This results in low productivity of a low quality product. Current aquaculture practices result in additional waste loads to the existing polluted water. The present paper reports the treatment effectiveness of a filter media for treating wastewater arising from aquaculture farms at the field level. First, wastewater entering the farm from is treated to remove hazardous pollutants. Then, a water recycling and filtration system of the pond water is introduced, to purify fish wastes from the pond and to recover nutrients. A pilot study is conducted at experimental fish ponds in the Northern Delta Region. Fish pond material flow analysis model is developed to simulate the impact of the adoption of the proposed approach on the aquaculture industry. The findings of the pilot study are used to extrapolate its effectiveness in reducing waste loads in water and improving water use efficiency in aquaculture farms at broader scale. Results indicated potential improvement in fish quality and productivity and a considerable reduction in pollution loads to the receiving water bodies. The system provides yield increase of about 15% and reduction in pollution loads by about 95%. However, Nitrogenous compounds in the form of Nitrates remain in the effluent; it is less toxic to the environment than Ammonia. To increase the revenue of this approach, the system is recommended to be combined with renewable energy to operate the circulation pumps.

Keywords Nile Delta, Water Quality, Rice Straw, Filter, Aquaculture

1. Introduction

Aquaculture production is a growing industry in the Nile Basin, in particular in the Northern Nile Delta in Egypt. In the last 30 years, different forms of aquaculture farms were developed in Egypt including earthen pond culture and rice-fish culture. Nile tilapia is cultured as mono or in polyculture combination with catfish to increase the overall fish production and profits [1]. Currently there is an ambitious plans in Egypt to construct new aquaculture farms as part of the development project in the Suez Canal Region as a governmental strategy to reduce the increasing food gap, new aquaculture farms are planned along the eastern bank of the Suez Canal. The project intends to create large-scale basins that extend over 120 km parallel to the Suez Canal.

Aquaculture industry in not only concerned with increasing the production quantity, it is also concerned with improving the quality of the fish product. There are several aquaculture practices in Egypt that include, but not limited to, excavated earthen ponds, pens and enclosures, concrete and raceways ponds, circular tanks and floating fish cages.

mohammed.abou-elhaggag@dargroup.com (Mohammed Haggag) Published online at http://journal.sapub.org/re Also there are different production systems and management methods which are classified according to the intensification (extensive, semi-intensive and intensive or according to the fish cultured species (monoculture and polyculture). In Egypt, the most prevailing aquaculture practice is the semi-intensive earthen ponds. In last 15 years the intensive aquaculture farming has grown increasingly, especially in the deserts of northern Sinai based on agricultural drainage waters.

A review of fish farming practices in Egypt has been carried out, with focus on the Northern Delta region. Ministry of Water Resources and Irrigation in Egypt (MWRI) [2] reported that all water bodies in Egypt are fished to the maximum which indicates the importance of the aquaculture industry to Egypt food security. Ministry of Agriculture and Land Reclamation (MALR) [3] presented a survey of aquaculture practices in Egypt in which fish production increased from 0.35 Million tons in 1991 to 1.3 Million tons in 2010, valued at 14.5 Billion Egyptian Pounds (EGP). Of these 385 000 tons, 30% are from natural fisheries and 919 000 tons (70%) are from man-made aquaculture. An additional 257 000 tons are imported with tremendous increase of about 90% from the imports in 2009. Major produced species is Nile Tilapia, with production of 130 000 tons from fisheries (about 19%) and 560 000 tons from aquaculture (remaining 81%). Of the total aquaculture production in Egypt, 420 000 tons are produced in Kafr

^{*} Corresponding author:

Copyright $\ensuremath{\mathbb{C}}$ 2015 Scientific & Academic Publishing. All Rights Reserved

El-sheikh Governorate (about 45% of the total production), which is located in the Northern Part of the Nile Delta (Figure 1).

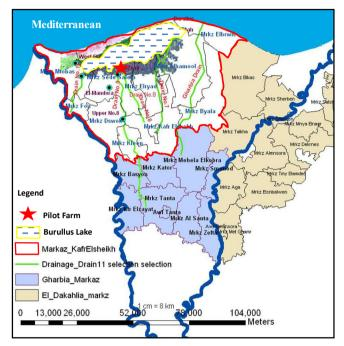


Figure 1. Location of the Study area in the Northern Nile Delta in Egypt showing Drainage catchments with official and unofficial reuse

Egypt, as Nile basin leading country in aquaculture production, is still practicing the conventional approach of production, leading to severe impacts on the Nile system. Water quality of the Nile water in Egypt faces severe challenges due to the multiple reuses along the course of the river. In Upper Egypt, more than 60 agricultural drains flow by gravity to the Nile. These drains carry to the river agricultural drainage water containing traces of pesticides, herbicides and nutrients. Due to urban developments along the Nile, these drains carry also increasing amounts of municipal and industrial wastewaters which to a large extent are untreated.

In the Nile Delta, pollution becomes dramatic due to reuse pump stations which pump drainage water to main irrigation canals. In the northern Delta, drainage water which has reached extreme levels of pollution is used finally for the culture of fish. In order to conserve fresh water, aquaculture in Egypt is operated exclusively on drainage water. Law 124 of year 1983 prohibits the use of fresh water for aquaculture production. Fish farms which are established along the drains use pumping system to circulate the water into the farm and discharge the water back to the drain after it reaches unbearable quality for the fish. This practice results in fish production of extremely poor quality.

It is mandatory to acquire sufficient supply of water with adequate quality for the operation of the aquaculture industry [4]. However, most of the current production practices are carried out as run-through system with no recirculation of water or treatment of effluent prior to its disposal. On the long term this practice results in negative impacts on the receiving water bodies. Conventional excavated earthen aquaculture farms in the northern Nile Delta are reported to cause increase in nutrients (nitrogen and phosphorus) and organic wastes, through the feeding inputs, leading to general deterioration of water quality [5, 6]. In addition, the production system is not efficient in terms of yield or resource recovery. On the national level, there is little information to predict the impact of this conventional approach on quality of receiving water bodies for this emerging industry, and there is limited effort to improve the management of this resource.

Pollution in source water leads to the presence of many contaminants in the produced fish [2]. Many contaminants present in surface waters may induce genetic alterations and subsequently mutations [7] and/or carcinogenesis in aquatic organisms [8]. [9] studied the genotoxic potential of polluted water bodies on produced fish in Egypt. They selected 18 sites along the Nile River and its branches in Egypt for collection of water quality and fish samples. Genotoxic effects in fish are matter of concern because of their potential risk on human health after consumption. The study detected positive correlation between the level of pollution and the genetic mutations in fish. It is expected that fish raised in polluted drainage water will show increased evidence of genotoxic effects. [10] conducted a survey on the Nile Tilapia collected form fish farms at different locations in Egypt, the study revealed clear evidences of heavy metal pollution in the collected samples detected by the high concentrations of heavy metals in water and fish tissues, altered liver enzymes and altered serum protein.

In Egypt, aquaculture practices are of concern due to its clear negative environmental impacts [11]. Discharge of nutrients from fish ponds into the receiving drains which flow into Egypt's Northern Lakes lead to increase in pollution loads and eutrophication of receiving water bodies [12]. Many initiatives have taken place in the use of low-cost materials for the treatment of polluted water [13, 14], mainly focusing on treating wastewater or polishing the effluent of wastewater treatment plants. Some previous studies investigated the efficiency of using agro-substances (e.g. rice straw) and non-agro-substances (e.g. cement kiln dust) as efficient and cost-effective materials for wastewater treatment [15, 16]. Rice straw is produced as a by-product during rice processing, it is mostly composed of 28-48% cellulose, 26.40% hemicelluloses and 12.26 Lignin; presented as cell wall structure, 12.26% Ash, 2.18% Wax and 9% Silica [17]. It is found that the combination of cement kiln dust and rice straw as a filter is considered as an efficient and low-cost technology for wastewater treatment and reuse with significant reduction of chemical oxygen demand (COD), biological oxygen demand (BOD), total suspended solids (TSS), Listeria, fecal coliform (FC) and Escherichia coli (E. coli) in the treated effluent [18].

The present paper reports the treatment effectiveness of a low-cost filter media made of rice straw for treating

wastewater supply from agriculture drains in aquaculture farms and then effectiveness of the filter media in treating the wastewater effluent arsing from aquaculture farms at the field level. A pilot aquaculture experiment is constructed in northern Nile Delta in Egypt in which water and fish samples collected and analysed from a control farm in which rice straw filter media is introduced and another conventional fish farm with business as-usual practice. The paper aims at assessing the added value of applying the low cost rice straw filter in achieving higher water productivity, a cleaner product, and a cleaner environment. The findings of the pilot study is used to extrapolate its effectiveness in reducing waste loads in water and improving water use efficiency in aquaculture farms at broader scale.

2. Extent of the Study

The pilot experiment is carried out in Kafr El-Sheikh Governorate, which covers the north-western part of the Nile delta bordering the Mediterranean (Figure 1). This region accounts for about 40% of aquaculture production in Egypt [3]. Production is carried out in fish ponds around Lake Burullus using agriculture drainage water. Lake Burullus is a shallow, alkaline, brackish and moderately polluted water body lies in the north of the Nile delta (lon. $31^{\circ} 22^{2} - 31^{\circ} 35^{\circ}$ N, lat. $30^{\circ} 31^{2} - 31^{\circ} 08^{\circ}$ E) between the two branches of the Nile along the Mediterranean Coast of Egypt [19]. Lake Burullus is connected to the Mediterranean Sea at the northern side through Boughaz El-Burg which is located in the extreme north-east of the lake with a width up to 1150 m.

Lake Burullus has a surface area of 410 km² and a total length of 56 km and a width varying from 6 to 16 km. The lake had lost about 62.5% of its surface area during two centuries (from 1092.0 km² in 1801 to 556.5 km² in 1913 and 410.0 km² in 1997 [20]. [21] showed that Lake Burullus lost 42.8% of its open water area from 1973 to 2011 due to severe anthropogenic activities such as the reclaiming of its southern margins for agricultural and aquaculture purposes and the backfilling caused by continuous discharge of agricultural wastes. The water depth in Lake Burullus varies between 0.2 m close to the shore of the eastern basin and 2 m in the middle basin and near the sea outlet. The lake includes some 30 islets, those near the lake-sea connection are of sandy nature, while those far from the inlet have clayey bottom. Some of the small islets are covered with water during high water periods [22].

Lake Burullus is one of the Ramsar sites and it is declared as a natural protectorate in 1998 [22]. The lake is considered as a unique breeding ground for waterfowl at both Egyptian and international level. It also represents a main tract for the bird migration in the world, especially from Eastern Europe and Northwestern Asia to Central and South Africa. Lake Burullus receives high loads of nutrients of nitrogen and phosphorus. This is due to partial discharge of the domestic and industrial wastewater from Nile Delta urban centers through the networks of agriculture drains, as well as discharges from fish farms waste, and pesticides and toxic chemicals from other sources. Historically Lake Burullus had an inlet opening of 500 meters width, which allowed for circulation and self-purification of the lake. Presently, the width has been reduced to only 50 meters, leading to water quality deterioration leading to sedimentation and increased growth of reeds in the lake. During 2005, a project for reed removal was initiated through cutting of the reeds, which eventually led to subsequent increased growth.

3. Material and Methods

3.1. Baseline Survey

Several field visits have been carried out to the pilot site in Kafr El-Sheikh Governorate, the visits served in the preparation of the baseline survey and determination of practices. stakeholder assessment, common and determination of the exact site for the pilot study. A field survey and data collection has been carried out to identify the common practice of fish aquaculture production in Kafr Elsheikh Governorate. The survey has covered size of fish aquaculture farms, common practice of cultivation (species, feeds, method of water management, yields), and main stakeholders. Structured interviews with farmers as well as decision makers have been conducted. Some ten farmers have been interviewed, which have farms around El-Borrullus Lake. Interviews included also fish feed producers, and other stakeholders.

Aquaculture production is concentrated in the vicinity of the Lake Burullus. Drainage water at the end of the agricultural production cycle is used. Expertise of production techniques have been circulated between farmers and no systematic capacity building or training is in place. The main fish species used in aquaculture production are the Nile Tilapia and Mullet, Figure 2. The main problems of the sector are water scarcity, poor water quality, and poor water management. In general, the fish aquaculture industry is in need of better management represented in the selection of optimal stocking density, improved water quality, management of dissolved oxygen, and improved feed ingredients.




Figure 2. Nile Tilapia and Mullet Fish commonly produced in the Aquaculture farms in Northern lakes – Egypt

3.2. Description of Farming Practices through Production Cycle

The baseline survey identified the farming practices through the conventional production cycle in the study area that consists of four production stages. The production cycle starts with land preparation that includes drying of the farm land, removal of sediments, application of lime, and natural drying and disinfection by sun. The second production stage is the application of fertilization of chicken manure (on average one ton per acre), application of nitrate and phosphate fertilizers (about 15 kg per acre each), application of small depth of water for 2-3 days to allow of generation of algae and worms which are used as feed in the early life stages of fry. The third production stage is the introduction of fish fry that include filling the pond with water, introducing the fry (0.1 grams each) with stocking density vary from low intensity of 10,000 - 12,000 tilapia and 1,500 to 3,000 mullet to higher intensity of 25,000 to 35,000 tilapia and 5,000 to 10,000 mullet per single acre of the farm area. The pond is left for about 2 weeks without adding feed during which the fry grow from 0.1 gram to 10 gram. The pond does not require water exchange for a period of about 1 month as the fish are still small and the feeding rate is accordingly low. This period could be increased to 3 months if the start is with clean water. After 1 month, the pond begins to require frequent water exchange depending on stocking density and feed. The farmers face problems due to irrigation water rotations and the location of the farm with respect to the water source. The fourth production stage is the grow out period in which feeding is usually carried out using 25 to 30% protein feed composed of (50 kg fish meal or meat, 300 kg soybean meal, 300 kg rice bran, 100 kg bran, 200 kg heat treated corn, 25 kg other crops meal, and 25 kg salt and lime). The fifth and final production stage is enhancing the water quality conditions in the pond via water exchange, in which farms operates through diesel- driven pumping units.

3.3. Fish Pond Material Flow Analysis Model

Mathematical material flow analysis model is developed to predict the generated pollutants from fish aquaculture production for different practices (run-through or recirculating system). The model is based on a mass balance approach and coded on a simple spreadsheet form. Input parameters can be categorized into the following main categories:

a) System components

- Tank dimensions (width, length, depth, and side slopes)
- Tank specifications (e.g. lining)
- Pump specifications (flow rate, pumping head, fuel consumption, etc.)
- Pre-retreatment specifications (filter characteristic, operational conditions, etc.)
- b) Location characteristics
 - Climatic conditions (air temperature, wind speed and direction, solar radiations, etc.)

- Soil type and its attributes
- c) Water quantity and quality parameters
 - Intake water characteristics (DO, COD, N, P, pathogen, heavy metals, etc.)
 - Discharge characteristics and limitation (COD, N, P, pathogen, heavy metals, etc.)
 - Water characteristics during operational cycle (DO, COD, N, P, etc.)
- d) Fish parameters
 - Type of fish
 - Stocking density
 - Initial weight
 - Feeding pattern
 - Feed conversion ratio
- e) Feed parameters
 - Type of feed
 - Fed characteristics (protein, COD, N, P, etc.)

f) Financial and economic parameters

- Initial investment cost
- Land price (market value, land rent value)
- Fingerling cost
- Feed cost
- Fuel cost
- Fish price

The analysis calculates nutrient loads due to fish digestion and respiration, fish yield and output water discharged to the lakes for the two scenarios (conventional aquaculture scenario and proposed aquaculture scenario). The model simulates the water pollution due to aquaculture production in the Northern Delta Region, and the potential water quality improvements due to the implementation of the proposed treatment system.

A conceptual description of the model structure is shown in Figure 3. The main input parameters upon which calculations are based on are the stocking density and the pond dimensions.

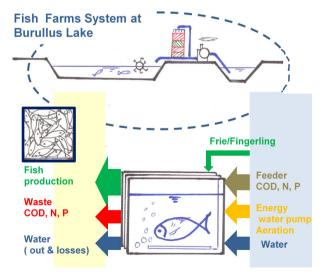


Figure 3. Conceptual Description of Model Structure

The model parameters related to fish production are obtained from published data in the literature [23, 24, and 25]. Removal efficiency values are based on published results of the 6th October filter experiment for model calibration [16]. The following first-principles mathematical equations are applied in the model:

Total biomass = stocking density \times average fish weight	
Feeding rate $(kg) = \%$ of total biomass (varies from 10% for fry to 1% before catch)	(2)
$CO2 \ production \ by \ fish \ (kg) = 28\% \ of \ feed$	(3)
Solid production by fish $(kg) = 30\%$ of feed	(4)
Total Ammonia Nitrogen $(TAN)(kg) = 3\%$ of feed	(5)

$$02 \ consumption = 25\% \ of feed$$

$$TAN (mg/l) = TAN (kg) \times 1000 / water volume$$
(7)

$$Total biofilter surface area (m2) = TAN (kg) \times 1000/1$$
(8)

where:

R

TAN: Total Ammonia Nitrogen FCR: Food Conversion Ratio

3.4. Pilot Field Selection and Implementation of Water Recycling System

An experimental farm has been selected to carry out the experiments required to achieve the objectives of this study. The pilot farm location is selected based on the following criteria: (1) availability of small-scale ponds, in the order of 1 to 2 acres each, (2) willingness of the farm's landlord to allocate the required area to the experiments, (3) preparedness to adhere to the specified operation procedures of the project. As described earlier, the main problem of aquaculture production is the poor management of the water quality. Thus, the pilot has been selected through this study to assess the feasibility of applying a low cost water filtration unit at the entrance of the fish farm. The pilot farm has allocated 3 acres for the pilot experiment, which has been subdivided into two ponds, one for application of the treatment and one for business as usual. Figure 4 shows Photos of the selected pilot farm. Based on the volume of the fish pond and the pumping rate, the water treatment filter has been designed. The filter material is composed of layers of rice straw. It has been tested as an effective filter medium to remove heavy metals from municipal wastewater mixed with industrial wastewater in 6th of October treatment plant, Egypt. To the best of our knowledge, this is the first trial in Egypt for using such a filter in wastewater treatment in aquaculture production industry.



Figure 4. (a) Typical Fish Farm Layout in the study area and (b) preparation of the pilot fish ponds

Bio Filter Construction Stages

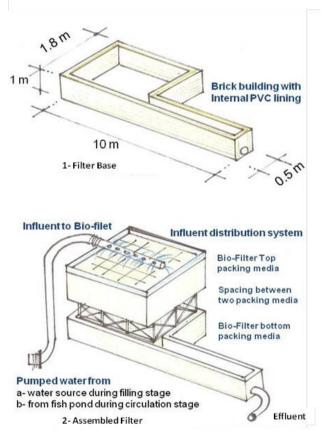


Figure 5. Bio filter Construction Details

The mathematical model is utilized for sizing of the filter media based on the equations presented above. The filter consists of two layers of rice straw of thickness 0.60 m each, separated by a spacing of 0.60 m for aeration. On top, a distributor of perforated plastic sheet was provided with a depth of 10 cm for uniform distribution of the water over the filter. The water issuing from the filter is collected in a basin built from bricks and then directed to an open channel which returns the water to the pond through a water fall for further aeration. Figure 5 and Figure 6 show drawings of the filter,

(6)

(10)

while Figure 7 shows a view of the constructed filtration system. During the experiment, feeding rates, water inflow, water outflow, and water utilization are recorded. Samples for water quality analysis at inflow to the farms, inside the ponds and outflow from the farm have been collected. Main parameters include nitrogenous compounds, phosphorous, COD, DO, PH and TSS and TDS.

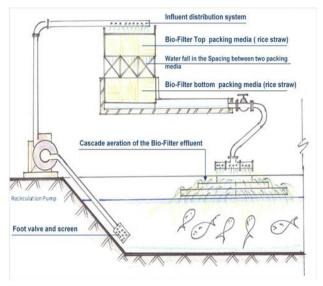


Figure 6. Bio filter Operation



Figure 7. View of the Complete Filtration System

3.5. Running a Fish Production Cycle and Evaluation

A fish production cycle in the run through control pond and in the re-circulating pond has been carried out. Feeding rates, water inflow, water outflow, water utilization were recorded. Samples for water quality analysis at inflow to the farms and inside the ponds and at discharge from the ponds have been collected. Main parameters include nitrogenous compounds, phosphorous, COD, DO, pH and TSS and TDS. Commonly present heavy metals have also been measured in some samples at inflow to the pond. Water quality sampling and analysis in the experimental pilot case study from both ponds has provided input for the model to assess pollution loads entering receiving water bodies in the business as usual case and in the case of wide implementation of the proposed filtration and water management methods. Further, fish samples have been collected and analysed for heavy metals. Water samples for water leaving the pond have served in

verifying model results. The developed model has been used to estimate potential for water saving through application of proposed approach in fish farms in the Northern Delta Region. Cost estimates for the application of the proposed scenario in comparison to conventional approach have been prepared. The financial and economic feasibility of recirculating scenario compared to business as usual has been assessed.

4. Results and Discussion

The mathematical material flow model has been applied to simulate the operation of an aquaculture farm based on two scenarios.

Scenario 1: Business as usual, i.e. no water filtration is provided, production starts with polluted water, when pollution in the pond reaches limiting levels, water is flushed to the adjacent drain and fresh (less polluted water) is introduced. Figure 8-a provides a schematic representation.

Scenario 2: Modified approach, water is filtered first at entrance to the farm to remove drain pollution such as heavy metals and suspended solids. Another filtration system is provided for recirculating water from the pond to remove and capture nutrients produced by the fish. Figure 8-b shows a schematic representation of Scenario 2.

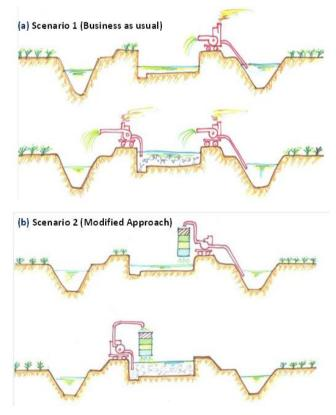


Figure 8. Schematic presentation of (a) Scenario 1 "Business as usual" and (b) Scenario 2 "Modified Approach"

Tables 1 & 2 present snapshots of the fish pond material flow analysis model input data and calculations. In Scenario 2, the improvement in water quality of the pond has resulted in an increase of the FCR from 0.54 to 0.62. This has resulted in an increase of total pond production from 2.7 tons to 3.1 tons (15% increases). In addition, the quality of the fish improved (higher percentages of higher grade fish). This resulted in an increase of net profit from 773 EGP to 950 EGP with a percentage increase of 23%.

Aquaculture production is practiced in Egypt exclusively on drainage water after the water has been reused several times in the system for other uses (agricultural, municipal and industrial) as shown in Figure 9. The main purpose of the aquaculture production is to provide a final utilization of this heavily polluted water before final discharge to the sea. This results in the production of fish of low quality. Suitability for human consumption is questionable. Further, this practice results in the enrichment of the drainage water with additional pollutants from fish wastes (mainly nutrients) leading to heavy pollution of the Mediterranean. An evidence of the impact of the pollution from the Nile Delta on the Mediterranean in shown in Figure 10 it is distinct increase in the organic matter index is shown off sure of the Nile Delta. Taking in mind the widespread activity of conventional aquaculture in Egypt's northern lakes and its corresponding deterioration in water quality, one can easily correlate the high organic matter index with those aquaculture production activities.

The findings of the pilot study are used to extrapolate its effectiveness in reducing waste loads in water and improving

water use efficiency in aquaculture farms at broader scale. From the above presented results, pollution loads discharged to the Mediterranean Sea have been calculated for both scenarios twice, once for the pilot case study of one acre, and then results of pollution loads are applied for the entire Governorate of Kafr Elsheikh. It can be seen that annual release of non-oxidized Nitrogen in the form of Ammonia has been reduced significantly from 14,250 tons to 143 tons, Table 3. It should be noted however that there is still 10,688 tons of Nitrate released to the environment in Scenario 2, this is much less harmful than ammonia and more tolerable to aquatic organisms, additional treatment shall be provided for Nitrate removal. This could be achieved through the passage of the pond effluent through another pond with duckweed or algae. This would provide additional benefit in turning the waste into a resource, as these could provide valuable nutrients for the fish. This is particularly important as feed is by far the major production cost item. Phosphorous has been reduced from 404 tons to 20 tons, organics from 641 tons to 32 tons and total solids from 143 tons to 7 tons. An additional benefit is that the organic solids trapped in the biofilter which is made itself of a biodegradable material can provide a valuable ingredient for composting and fertilizer production. In addition, drainage water consumption for aquaculture production in the pilot Governorate has been reduced from 1.9 Billion to 0.8 Billion m³ per year (59% reduction).

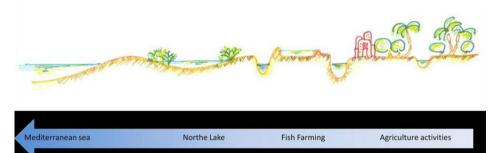


Figure 9. Flow of drainage system in Egypt

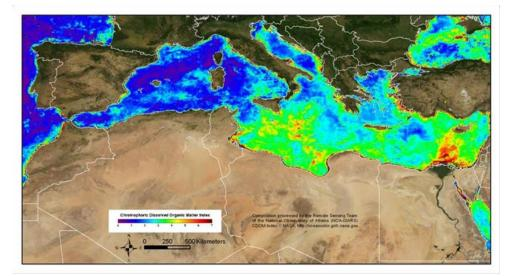


Figure 10. Chromophoric organic matter index in the Mediterranean (NASA 2012)

Table 1. Summary Window of Fish pond Material Flow Analysis Model

	Unit	Conventional System	non- Conventional System
1-Fish characteristics			C / C / C / C / C / C / C / C / C / C /
1. Type of fish		tilapia	tilapia
2. Stocking density	fry/feddan	12,000	12,000
3. Initial weight	gm	1	1
4. Feed conversion ratio	kg fish/kg feed	0.54	0.62
2- Feed characteristics			
1. Type of feed		floating pellets	floating pellets
2. Protein content	%	25	25
3. Total consumption	t	5	5
Feed cost	LE/t	3,200	3,200
4. Additional feed	m ³	4	
(Chicken manure)			
Chicken manure cost)	LE/m ³	50	
3- Water Consumption			
1. Filling	m ³	4,000	4,000
2. Water exchange rate	% of total vol.	15%	50%
3. Water exchanged during cycle	m ³	15,600	4,000
4. Total water consumption	m ³	19,600	8,001
5. Recirculation rate	m ³ /h	0	20
	,	Ū	20
4- Energy Consumption			
Fuel consumption (Diesel)			
Filling	L	40	40
Changing	L	156	80
Recirculation	L	196	1440
Total	L LE/L	196	1,560 1.1
Fuel cost(Diesel) 5- Pollution released	LE/L	1.1	1.1
Nitrogen	K-N/	150	1.5
Non Oxidized form (NH ₄)	Kg-N/y	150	1.5
Oxidized form (NO ₃)	Kg-N/y		112.5
Phosphor	kg-P/y	4.25	0.2125
Organic	kg-C/y	6.75	0.3375
Total Solids	t/y	1.5	0.075
6- Production			
Total production	t	2.7	3.1
Class A (>250 g/fish)	%	50%	80%
Class A Price	10^{3} LE/t	9.5	9.5
Class B (200-160 g/fish)	%	40%	15%
Class B Price	10 ³ LE/t	8	8
Class C (<160 g/fish)	%	10%	5%
Class C Price	10 ³ LE/t	4	4

	Unit	Conventional	non- Conventional
		System	System
Financial Associa			
Financial Aspects			
apital investment			
Weter avera 120 UD(0")			
Water pump 120 HP(8") Cost	LE	8,000	8,000
Life time	Year	10	3,000
Fuel type	real	Diesel	Diese
Fuel consumption	L/h	1.5	1.
Water pump 90 HP(6")	L/ II	1.5	1
Cost	LE	6,000	6,000
Life time	Year	10	10
Fuel type	real	Diesel	Diese
Fuel consumption	L/h	1	Dies
Water treatment system (BioFilter)	4 m	*	
Cost			2,000
Life time			2,000
Financial parameters			
Interest rate (%)		10%	10
CCRF (Pump)		0.16	0.16
CCRF (Filter)			0.26
unning Cost			
Pond rent	LE/ cycle	1000	100
Pond preparation	LE/ cycle	500	50
Fry cost	LE/ cycle	600	60
Feed cost	LE/ cycle	16200	2000
Energy cost	LE/ cycle	215.6	1716.005
Pump depreciation	LE/ cycle	976	97
Pump maintenance	LE/ cycle	40	40
BioFilter depreciation	LE/ cycle		52
Biofilter maintenance	LE/ cycle		18
Manpower	LE/ cycle	1200	120
Total cost	10 ³ LE/ cycle	21	27
Revenue			
Fish Selles	10 ³ LE/ cycle	21.5	27.2
Nutrient harvesting (compost)	10 ³ LE/ cycle		0.
Total revenues	10 ³ LE/ cycle	21.5	27.
Net Profit	10 ³ LE/ cycle	0.773	0.950
Rise in profit compared to conventional	%		23%

Table 2. Summary Window of the Financial Aspects of the Fish pond Analysis Model

Table 3. Summary Window of the Environmental Aspects of the Fish pond Analysis Model

	Unit	Conventional System	non- Conventional System
Environmental Impact			
Target Area in Kafr Elsheikh	Feddan	95,000	95,000
Pollution Load Discharged to Mediterranea	n ton		
Nitrogen			
Non Oxidized form (NH ₄)	ton/year	14,250	143
Oxidized form (NO ₃)	ton/year		10,688
Phosphor	ton/year	404	20
Organic	ton/year	641	32
Total Solids	ton/year	143	7
Water consumption and potential saving	billion m3		
Water consumption	billion m ³	1.9	0.8
Potential saving compared to traditional	%		59%
Energy consumption and potential saving			
Fuel consumption	Million Liter	19	148
% increase from traditional	%		696%

Fuel consumption in Scenario 2 increased to 148 x10⁶ liters compared to only 19×10^6 liters in the conventional approach, Table 2. This is attributed to the increased pumping due to recirculating water through the filter every day (about 6 hours per day). Despite of this extra fuel cost, Scenario 2 proved overall more profitable. It should be noted however that this is very sensitive to the cost of fuel in Egypt. At present, fuel is subsidized in Egypt by about 80%. Fuel prices are expected to increase gradually in the near future. If subsidy is removed or reduced considerably, it is expected that both production approaches will end up being not feasible, with Scenario 2 being even less feasible. In order to overcome this, it is recommended to investigate the use of renewable energy for pumping instead of diesel. As production is practiced mainly during the summer months, solar energy would be the first choice. An added benefit would be the reduction of CO2 releases from diesel pumps. which could serve as Carbon credit for Egypt. Figure 11 shows a schematic of the proposed system.

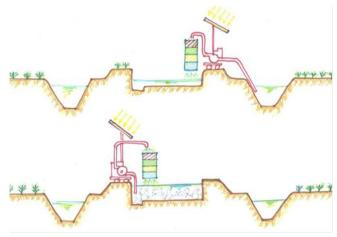


Figure 11. Proposed System with Solar Energy Driven Pumps

5. Conclusions

This paper presented a new filtration system for aquaculture production based on the use of rice straw. In this system influent water is first filtered to remove the pollutants existing in the reused agricultural drainage water such as heavy metals and suspended solids. A recirculation system with rice straw filter is provided to ensure continuous aeration and removal of wastes during the fish production cycle. Under current production conditions (in particular fuel prices) the proposed approach proved technical and economic feasibility in addition to the environmental benefits. Fish produced using the new filtration system are found to be of higher quality and economic value with fish vield increase of about 15% achieved. The system is able to provide reduction in pollution loads from aquaculture production by about 95%. However, Nitrogenous compounds in the form of Nitrates remain in the effluent, which are less toxic to the environment than Ammonia. The system resulted in water saving of about 59% compared to the conventional aquaculture production approach. Considering the expected reduction in water resources in Egypt due to the proposed large scale water resources based development projects in the Nile riparian countries (e.g. Grand Ethiopian Renaissance Dam) and/or the impact of climate change, the proposed aquaculture production system could be considered one of the adaptation measures for this economic sector that achieve several socioeconomic and environmental advantages; i.e. higher quality of fish product, higher economic value, lower water consumption and lower pollutants.

The introduction of this system using the available diesel pump for recirculation process would require investment costs in the order of 200×10^6 EGP for Kafr Elsheikh Governorate. Nationwide application would cost around 500×10^6 EGP. However, the expected rise in fuel prices may render the proposed intervention unfeasible for fish farmers. The feasibility of the production is marginal at present conditions and may drop under less favorable conditions. A main reason is the low cost of the produced species (Nile Tilapia). The widespread culture of this species may be attributed to its high tolerance to the polluted water. The adoption of the proposed approach could encourage the move to higher value species which are less tolerant to pollution such as Mullet (about double sale price) or Nile Perch (about 3 times sale price of Tilapia).

The proposed system may be enhanced to achieve better environmental condition and more attractive economic aspects. Further treatment for Nitrates removal from the effluent may be introduced through introduction of duckweed or algae ponds. This will provide additional resources which could serve as fodder. The feed price is the major limitation in aquaculture production, most feed ingredients are imported, the alternative sources as proposed above may help in increasing the economic feasibility of the system. Finally, the system may be operated with solar energy powered pumping units for water pumping and recycling process. Despite of the high initial investments that may be required, the overall system will be environmental friendly with low carbon emissions.

REFERENCES

- N. Ibrahim, and G. El Naggar, "Water quality, fish production and economics of nile tilapia, oreochromis niloticus, and African catfish, clarias gariepinus, monoculture and polycultures", Journal of the World Aquaculture Society, vol. 41(4), pp. 574–582, 2010. DOI: 10.1111/j.1749-7345.2010. 00397.x.
- [2] MWRI, "Fisheries and water resources, national water resources plan of Egypt", Ministry of Water Resources and Irrigation, Egypt. (in English), 2000.
- [3] GAFRD, "Fish statistics book. General Authority for Fish Resources Development", Ministry of Agriculture and Land Reclamation, Egypt. (in English), 2010.

- [4] H. M. Agoz, H. H. Abbas, and H. M. Mahmoud, "Rice-Fish-Azolla integrated culture systems", Journal of Egyptian Academic Society for Environmental Development, vol. 6(2), pp. 65-85, 2005. [doi:].
- [5] L. H. Sipaúba-Tavares, R. N. Millan, and A. A. do Amaral, "Influence of management on the water quality and sediment in tropical fish farm", Journal of Water Resource and Protection, vol. 5, pp. 495-501, 2013. Doi.org/10.4236/jwarp. 2013.55049.
- [6] L. H. Sipaúba-Tavares, and R. M. Santeiro, "Fish farm and water quality management", Acta Scientiarum. Biological Sciences, vol. 35(1), pp. 21-27, 2013. Doi: 10.4025/actascibi olsci.v35i1.10086.
- [7] S. De Flora, M. Bagnasco, and P. Zanacchi, "Genotoxic carcinogenic and teratogenic hazards in the marine environment with special reference to the Mediterranean Sea", Mutation Research, vol. 258, pp. 285-320, 1991.
- [8] C. Russo, L. Rocco, M.A. Morescalchi, and V. Stingo, "Assessment of environmental stress by the micronucleus test and the comet assay on the genome of teleost populations from two natural environments", Ecotoxicology and Environmental Safety, vol. 57, pp. 168-74, 2004.
- [9] A. G. M. Osman, A. M. Abd El Reheem, M.A. Moustafa, U.M. Mahmoud, K. Y. Abuel-Fadl, and W. Kloas, "In situ evaluation of the genotoxic potential of the river Nile: I. micronucleus and nuclear lesion tests of erythrocytes of oreochromis niloticus (Linnaeus, 1758) and clarias gariepinus (Burchell, 1822)". Toxicological & Environmental Chemistry, vol. 93(5), pp. 1002 -1017, 2011.
- [10] I. Abumourad, M. N. Authman, and W. T. Abbas, "Heavy metal pollution and metallothionein expression: a survey on Egyptian tilapia farms", Journal of Applied Sciences Research, vol. 9(1), pp. 612-619, 2013.
- [11] EEAA, "Egypt State of the Environment, Ministry of State of Environmental Affairs". (in English), http://www.eeaa.gov. eg/english/info/report soe2012.asp, 2011.
- [12] EEAA, "Environmental Profile of Kafr Elsheikh Governorate", Egyptian Environmental Affairs Agency, Ministry of State of Environmental Affairs. (in Arabic), http://www.eeaa.gov.eg/English/reports/GovProfiles/final/K afr%20EL%20Sheikh%20Des.pdf, 2008.
- [13] S. Abou-Elela, H.S. Ibrahim, and E. Abou-Taleb, "Heavy metals removal and cyanide destruction in metal plating industry: an integrated approach from Egypt" The Environmentalist, vol. 28(3), pp. 223-229, 2008.
- [14] A. Tawfik, A. Salem, M. El-Qelish, A. A. Fahmy, and M. E. Moussa, "Factors affecting hydrogen production from rice

straw wastes in a mesophillic up-flow anaerobic staged reactor". Renewable Energy, vol. 50, pp. 402-407, 2012.

- [15] B. Hegazy, "A simple technology for industrial wastewater treatment", Journal of Applied Sciences Research, vol. 4(4), pp. 397-402, 2008.
- [16] B. Hegazy, M. A. El-Khateeb, A. El-adly, and M.M. Kamel, "Low-cost wastewater treatment technology", Journal of Applied Sciences, vol. 7, pp. 815-819, 2007. DOI: 10.3923/jas.2007.815.819.
- [17] R. Nerendra, and Y. Yiqi, "Properties of high-quality long natural cellulose fibers from rice straw", J. Agric. Food Chem., vol. 54(21), pp. 8077-8081, 2006.
- [18] H.A. El-Shahat, M. A. Nashy and M. A. El-Khateeb, "Agro-substances and non-agro-substances as efficient and cost-effective materials for wastewater treatment", Desalination and water treatment, vol. 54(9), pp. 2357-2363, 2015, DOI: 10.1080/19443994.2014.900726.
- [19] E. M. Eid, "Phragmites australis (Cav.) Trin. ex Steud.: its Population Biology and Nutrient Cycle in Lake Burullus, a Ramsar Site in Egypt". LAP LAMBERT Academic Publishing, Saarbru Egypt, 2012.
- [20] K. H. Shaltout, and M. T. Khalil, "Lake Burullus: Burullus Protected Area". Publication of National Biodiversity Unit No. 13. Egyptian. Environmental Affairs Agency (EEAA), Cairo, 2005.
- [21] H. M, El-Asmar, M. E. Hereher, S. B. El Kafrawy, "Surface area change detection of the Burullus Lagoon, North of the Nile Delta, Egypt, using water indices: A remote sensing approach", The Egyptian Journal of Remote Sensing and Space Sciences, vol. 16, pp. 119-123, 2013.
- [22] E. M. Eid, and K. H. Shaltout, "Evaluation of carbon sequestration potentiality of Lake Burullus - Egypt to mitigate climate change", Egyptian Journal of Aquatic Research, vol. 39, pp. 31-38, 2013.
- [23] FAO, "The nutrition and feeding of farmed fish and shrimp a training manual 3. feeding methods", by Albert G. J. Tacon, a report prepared for the FAO Trust Fund GCP/RLA/075/ITA Project Support to the Regional Aquaculture Activities for Latin America and the Caribbean, June 1988.
- [24] AU-IBAR, "An industry assessment of tilapia farming in Egypt" A report submitted to African Union – Inter-African Bureau for Animal Resources (AU-IBAR), pp. 74, 2013.
- [25] T. Wen-Kai, J. L. Shie, C. Y. Chang, C. F.Chang, C. F. Lin, and S. Y. Yang, "Products and bioenergy from the pyrolysis of rice straw via radio frequency plasma and its kinetics. Bioresource Technology. vol. 100, pp. 2052–2061, 2009.